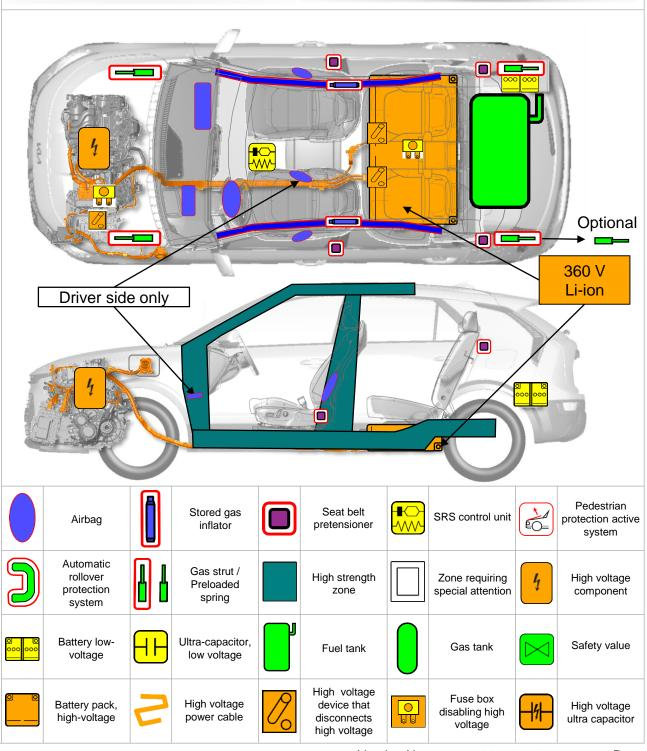


### **Kia NIRO Plug-in hybrid** CUV, 5 doors From April 2022

(H)







## 1. Identification / recognition



### 2. Immobilisation / stabilisation / lifting

- Immobilisation
  - 1. EPB(Electronic Parking Brake) Switch
  - 2. For automatic vehicles the shift lever or shift dial button to the park(P) position.



■ Lifting points under the vehicle:





JACK POSITION SUPPORT POSITION VEHICLE CENTER OF GRAVITY

For stabilize vehicle, crib at four points directly under the front and rear pillars using wooden blocks or equivalent objects



Do not place cribbing such as wooden blocks or rescue air lifting bags under the exhaust system, fuel system or high voltage power cables. The failure will cause of fire, electric shock or gas leak.

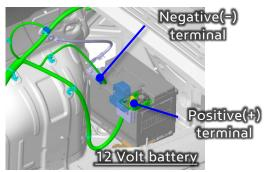
# 3. Disable direct hazards / safety regulations

■ Access to the battery



 Open tailgate and remove low voltage battery cover on the right side in luggage room





2. Battery in the luggage right side trim

ID No. KNA-SG2-RSB-01-202204 Version No.

Version date 05/2022

Page 2 of 4

■ Disabling procedure Low voltage battery (12 V)





1 Turn the ignition switch off

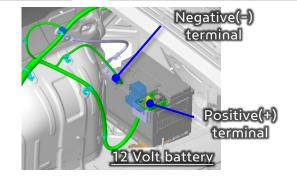


(2) Disconnect the negative(-) terminal



(3) Disconnect the positive(+) terminal





High voltage battery

1 Lift the hood

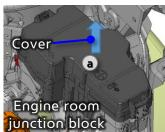


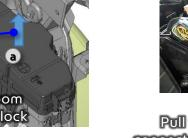
(2) Open the Engine room junction block cover(@)

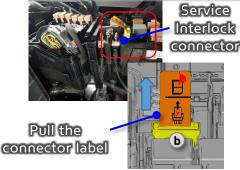


(3) Pull the service interlock connector(b)









# 4. Access to the occupants

■ Seat adjustment





■ Glass

1: Laminated

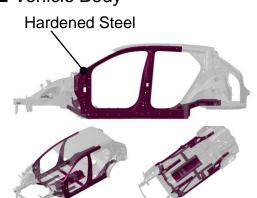
2-4: Tempered



■ Steering column adjustment



■ Vehicle Body





Version No.

# 5. Stored energy / liquids / gases / solids

B	max. 37L
0 0	12 V
Li-ion	360 V



When coolant leaks from the battery pack, it can become unstable with risk of thermal runaway. Check battery pack temperature with thermal imaging camera.



#### 6. In case of fire



## Use large amount of water















#### BATTERY RE-IGNITION!

■ Gas Strut



Risk of missile effect of hood and trunk.



#### 7. In case of submersion



Do not touch any of the high-voltage components or cables including the high voltage cut-off switch, as doing so poses an electrocution hazard. Work on the vehicle only after the vehicle has been pulled out of the water.

# 8. Towing / transportation / storage

OK:







doilies

Notice: AWD (All Wheel Drive) vehicle must be towed with all wheels off the ground, either on a flatbed tow truck or using doilies.

Not OK:



ID No. KNA-SG2-RSB-01-202204 Version No.

Version date 05/2022

Page 4 of 4